BW10-1654-T-TO

Description:

BANDWIDTH 10, LTD.

Bandwidth10's BW10-1654-T-TO is part of a family of lasers based on the innovative High Contrast Grating (HCG) single mode 1654 nm VCSEL.

Applications:

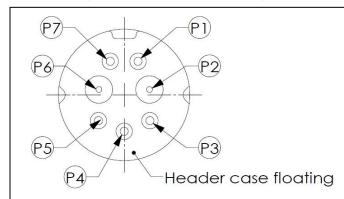
- Optical gas sensing (CH₄)
- Range Finding


Features:

- TO-56 7Pin Small Form Footprint
- Aspherical lens cap
- Integrated TEC (Temperature Stabilization)
- CW Optical Output Power

- OTDR
- Optical communications (U-band)
- Single Mode VCSEL (~1654 nm)
- Fast Wavelength Tuning
- Internal optical isolator with isolation ratio >20 dB

Pin Assignment and Drawing



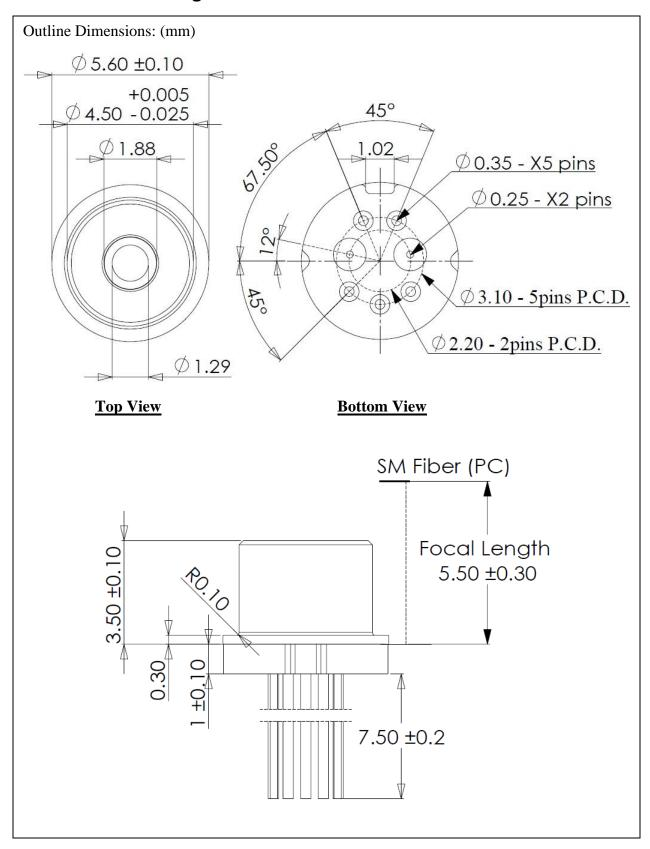


Bottom View

PIN NUMBERS	ASSIGNMENT
P1	TEC (+)
P2	LD (-)
P3	TUNING V† (-)
P4	THERMISTOR (-)
P5	THERMISTOR (+)
P6	LD (+) & V† (+)
P7	TEC (-)

CAUTION: Device is sensitive to electrostatic discharge.

Dimensional Drawing



Absolute Maximum Ratings

Parameter	Symbol	Ratings	Unit
Storage Temperature	Tstg	-20 to +85	°C
Operating Case Temperature	Тс	-5 to +70	°C
Forward Current of VCSEL	I _{LD}	25	mA
Reverse Voltage of VCSEL	V_{LD}	3	V
Soldering Temperature	Tsld	350 (10 sec.)	°C

General Specification and Operating Table

Parameter	Symbol	Values			l lieit
		Min	Typical	Max	Unit
Optical Output Peak Power @25° C TEC temperature over tuning range	Р	-3		t.b.d.	dBm
Operating Bias Current	lop	0	25	30	mA
Operating TEC Temperature range	T _{op}	5	20	35	°C
Threshold Current	I _{th}		7	t.b.d.	mA
Laser Drive Voltage	Vcc	0	1.5	2.5	V
Resistance	R _s		50		Ω
Center Wavelength	λ		1654		nm
Guaranteed Tuning Range	Δλ	4	t.b.d.		nm
Max. Mechanical Tuning Response	f _{max}	100		-	kHz
Side-mode suppression ratio	SMSR	30	40		dB
Linewidth (-3 dB FWHM), CW Ibias=lop	σ			t.b.d.	MHz
Relative Intensity Noise	RIN			-128	dB/Hz
Tuning Voltage	V _{tune}	0	Test Sheet	Test Sheet	V
Tuning Current	I _{tune}	0	-	100	μA
TEC Voltage	VTEC		0.35	1.5	V
TEC Current	ITEC		0.05	0.6	А

Electrostatic Discharge (ESD)

LD+/LD- ESD classification: Class 1A, Human Body Model (HBM).

Vt- ESD classification: Class 0, Human Body Model (HBM).

Since this is an ESD sensitive device, proper ESD precautions (limit exposure to below 100V HBM) should be taken during every step of the assembly process.

Standard ESD testing was to MIL-STD-883, Human Body Model, with 3 pulses forward/reverse applied to the signal leads. Failure is defined as a measurable (>10%) change in a key parameter, optical output power for the tunable VCSEL. The LD+/LD- and Vt- of VCSEL TOSA fails at 350 Volts and <50 Volts respectively for damage to the laser chip, with a decrease in optical power output.

Order and Contact Information

Model Number	Contact Information	Unit
BW10-1654-T-TO Please specify center wavelength in the purchase order	Bandwidth10 Ltd. 2150 Kittredge Street Suite 250 Berkeley, CA 94704	Tel: 203-561-0769 Email: info@bandwidth10.com